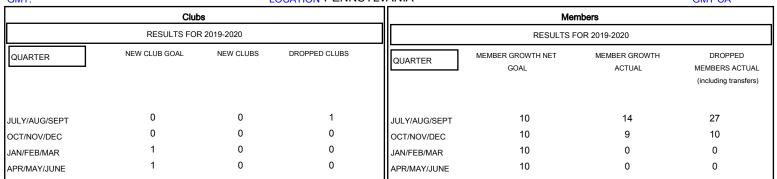
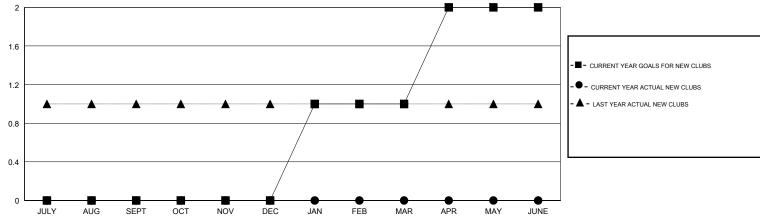
## MONTHLY MEMBERSHIP PROGRESS REPORT

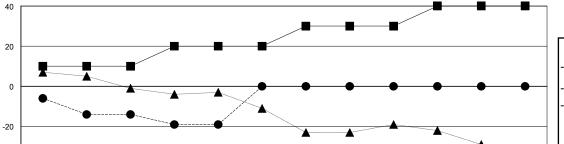
## District 14 K

**LOCATION PENNSYLVANIA** GMT: **GMT CA** 



## GOALS AND ACTUAL NEW CLUBS CUMULATIVE





DEC

JAN

FEB

GOALS AND ACTUAL MEMBERS CUMULATIVE



Results as of: 11/30/2019

- LAST YEAR MEMBERSHIP ACTUAL

	JULY	AUG	SEPT	OCT	NOV	
DROPF	PED CLUE	3S: 1				11 NE
DROPI	PED MEM	IBERS				
DECEAS	SED				7	CLI
CLUB C	ANCELLE	)			9	ME
OTHER				2	1	
TOTAL				3	7	

1 CLUBS OF 34 ADDED 1 OR MORE	GENDER DISTRIBUTION		
EW MEMBERS	MALE	570 (69.09%)	

APR

MAR

255 (30.91%) FEMALE

112 TOTAL FAMILY UNIT MEMBERS CLICK HERE FOR CUMULATIVE MEMBERSHIP DATA 57 FAMILY MEMBERS PAYING HALF DUES

MAY

JUNE

-40

-60